

### **Aalborg Universitet**

### Plastic deformation in glasses

Composition dependence and implications

Hermansen, Christian; Matsuoka, Jun; Yoshida, Satoshi; Yamazaki, Hiroki; Kato, Yoshinari; Yue, Yuanzheng

Publication date: 2014

Document Version Early version, also known as pre-print

Link to publication from Aalborg University

Citation for published version (APA):

Hermansen, C., Matsuoka, J., Yoshida, S., Yamazaki, H., Kato, Y., & Yue, Y. (2014). *Plastic deformation in glasses: Composition dependence and implications*. Poster presented at 1st Joint Meeting of DGG – ACerS GOMD, Aachen, Germany.

General rights

Copyright and moral rights for the publications made accessible in the public portal are retained by the authors and/or other copyright owners and it is a condition of accessing publications that users recognise and abide by the legal requirements associated with these rights.

- Users may download and print one copy of any publication from the public portal for the purpose of private study or research.
- You may not further distribute the material or use it for any profit-making activity or commercial gain
   You may freely distribute the URL identifying the publication in the public portal -

If you believe that this document breaches copyright please contact us at vbn@aub.aau.dk providing details, and we will remove access to the work immediately and investigate your claim.

# Plastic deformation in glasses: Composition dependence and implications

C. Hermansen<sup>1</sup>, J. Matsuoka<sup>2</sup>, S. Yoshida<sup>2</sup>, H. Yamazaki<sup>3</sup>, Y. Kato<sup>3</sup>, and Y.Z. Yue<sup>1</sup>

<sup>1</sup>Section of Chemistry, Aalborg University, DK-9000 Aalborg, Denmark

<sup>2</sup>Center for Glass Science and Technology, The University of Shiga Prefecture, Japan

<sup>3</sup>Technical Division, Nippon Electric Glass Co., Ltd., Japan

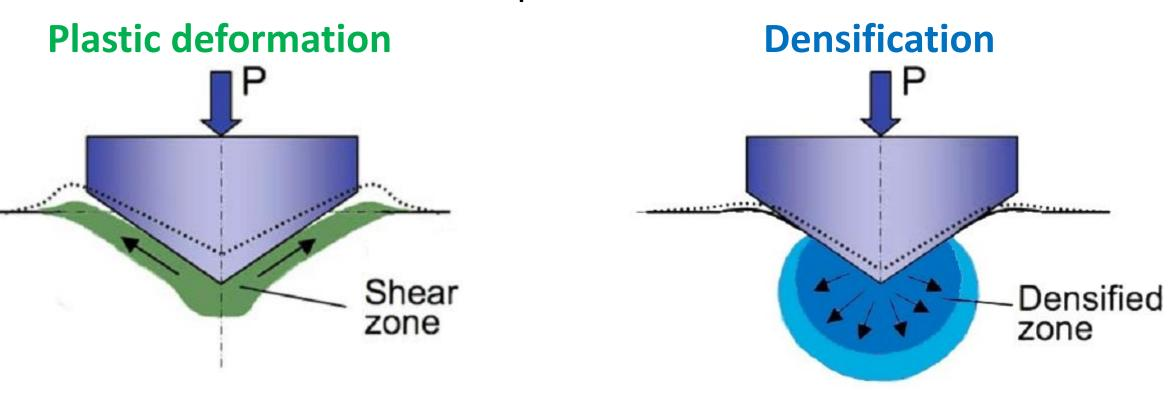
Email address of corresponding author: chh@bio.aau.dk

### Introduction

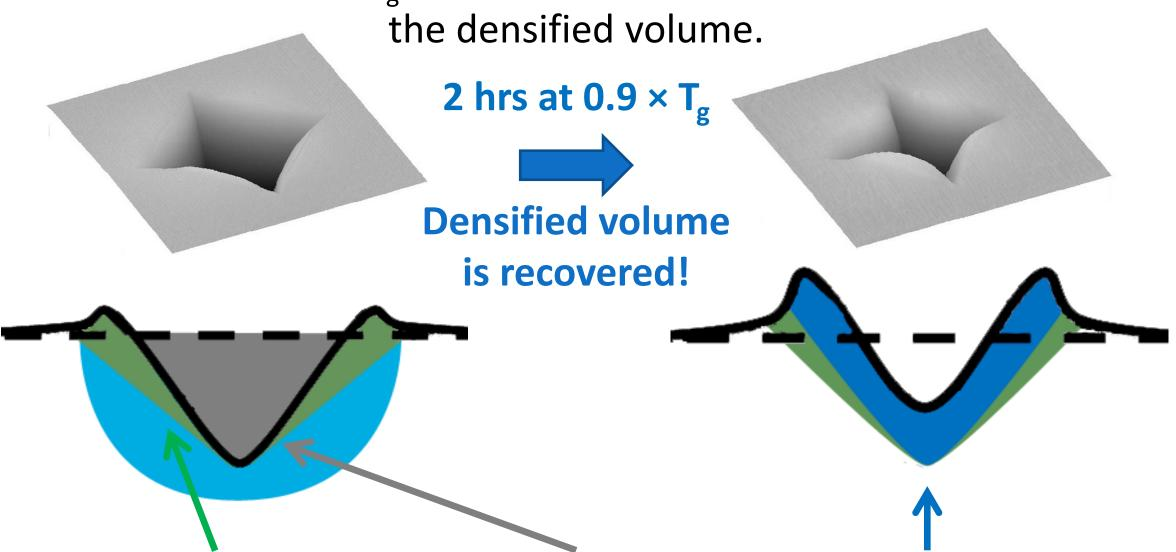
Although glass is considered an ideally brittle solid, permanent deformation will occur under gigapascal range shear as evidenced by microindentation studies. This work aims to quantify the two contributions to permanent deformation: Plastic deformation and densification.

# Method

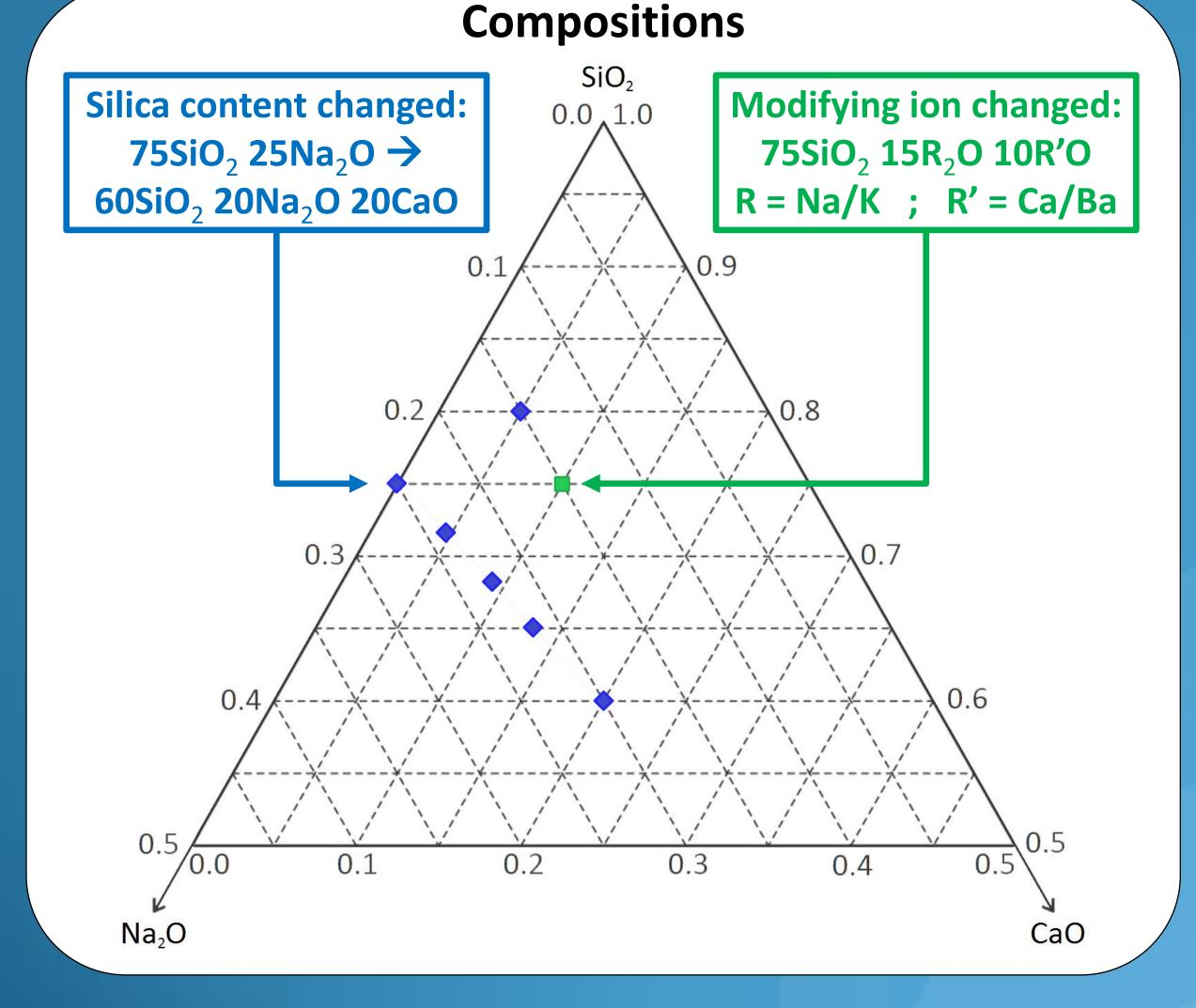
Step 1: The glass is indented, and plastic deformation and densification cause permanent deformation.

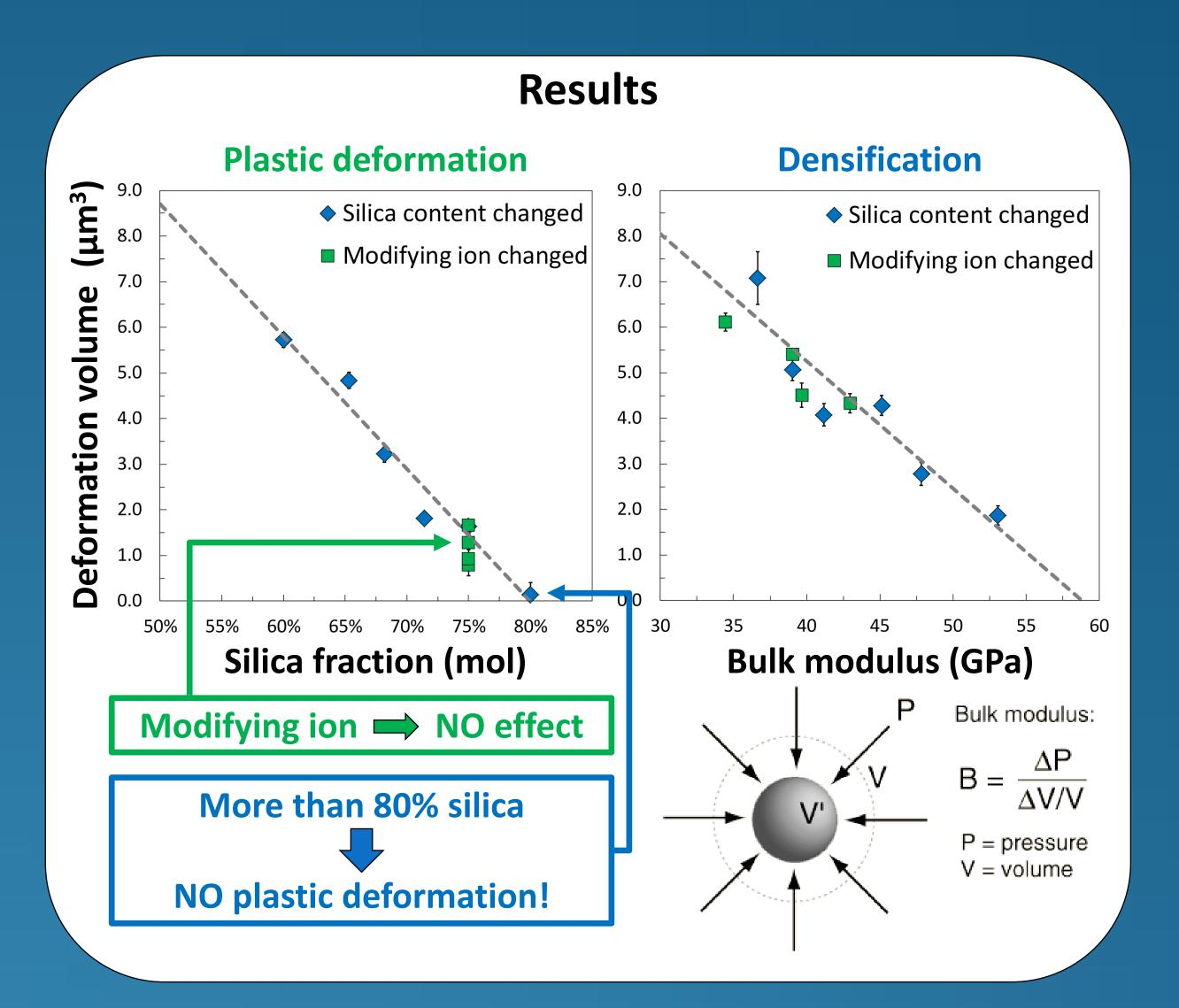


Step 2: The indent is mapped by AFM before and after annealing at 0.9  $\times$   $T_{\rm g}$  for 2 hours. The annealing fully recovers



Plastic deformation = Indent volume - Densified volume






### Discussion

# **Plastic deformation**

- Negligible effect of modifying ion
- Decreases linearly with silica mole fraction
- No plastic deformation above 80mol% silica



## Interpretation:

Depolymerization beyond a critical value (80% silica) allows for plastic deformation.

### **Densification**

Decreases linearly with bulk modulus



Interpretation:
A densificative yield pressure.

### Conclusion

For the first time strong quantitative relations of plastic deformation and densification to other properties of glasses have been found. This result is expected to lead to the development of glasses with improved scratch and fracture resistance.

