

# Non-Persistence with Medication as a Mediator for the Social Inequality in Risk of Major Adverse Cardiovascular Events in Patients with Incident Acute Coronary Syndrome: A Nationwide Cohort Study

Christina Boesgaard Graversen [b]
Jan Brink Valentin [b]
Mogens Lytken Larsen
Sam Riahi 1,3
Teresa Holmberg
Søren Paaske Johnsen

<sup>1</sup>Department of Cardiology, Aalborg University Hospital, Aalborg, Denmark; <sup>2</sup>Danish Center for Clinical Health Services Research, Department of Clinical Medicine, Aalborg University, Aalborg, Denmark; <sup>3</sup>Department of Clinical Medicine, The Faculty of Medicine, Aalborg University, Aalborg, Denmark; <sup>4</sup>National Institute of Public Health, University of Southern Denmark, Copenhagen, Denmark **Aim:** Low socioeconomic status is associated with higher risk of major adverse cardiovascular events (MACE) among patients with incident acute coronary syndrome (ACS). We examined whether non-persistence with antiplatelet and statin therapy mediated the incomeand educational-related inequality in risk of MACE.

**Methods:** Using national registers, all Danish patients diagnosed with incident ACS from 2010 to 2017 were identified. The primary outcome (MACE) comprised all-cause death, cardiac death and cardiac readmission. Risk of MACE was handled by discrete time analyses using inverse probability of treatment weights. The mediator variable comprised non-persistence to a combined 2-dimensional measure of statin and antiplatelet treatment. The mediation analysis was evaluated by population average effects.

**Results:** The study population was 45,874 patients, of whom 16,958 (37.0%) were non-persistent with medication and 16,365 (35.7%) suffered MACE during the median follow-up of 3.5 years. Compared to patients with low income, the adjusted hazard ratio of MACE was lowered by 33% (HR: 0.67, 95% CI: 0.61–0.72) in men and by 34% (HR: 0.66, 95% CI: 0.61–0.72) in women with high income, respectively. Similar results were observed according to level of education. A socioeconomic difference in risk of non-persistence was found in men but not women and only in relation to income. The lower risk of non-persistence observed in high-income men mediated the lower risk of MACE by 12.6% (95% CI: 11.1–14.1%) compared with low-income men.

**Conclusion:** Non-persistence with medication mediated some of the income-related inequality in risk of MACE in men, but not women, with incident ACS.

**Keywords:** acute coronary syndrome, social inequality, major adverse cardiovascular event, non-persistence with medication, register-based cohort study

#### Introduction

In recent decades risk of mortality following acute coronary syndrome (ACS) has decreased, which is often explained by a combination of a general improvement in cardiovascular risk factors and widespread implementation of invasive treatment and secondary pharmacological and nonpharmacological preventive treatment.<sup>1–3</sup> Nonetheless, one year mortality is still approximately 15% and several studies have

Correspondence: Christina Boesgaard Graversen Email c.graversen@rn.dk

Clinical Epidemiology 2021:13 1071-1083

shown that socioeconomically deprived patients have higher risk of major adverse cardiovascular events (MACE) compared to the more affluent patients.<sup>4,5</sup>

The existing research attributes the increased risk of MACE to be partly explained by socioeconomic gradients in obtained functional recovery after diagnosis, 6 as well as the use of evidence-based secondary preventive measures, including cardiac rehabilitation.<sup>7,8</sup> Also, socioeconomic inequality in long-term survival among patients treated with percutaneous coronary interventions or coronary artery bypass grafting have been demonstrated. 9-11 The inequality in clinical outcomes appears not to be explained by diverse access to invasive management. 12,13 Thus, it has been speculated whether poor clinical outcomes instead could partly be explained by lower utilisation of secondary preventive treatment during follow-up. 10 Such low utilisation is considered problematic, as a vast body of evidence reports statin and antiplatelet therapy to lower risk of MACE, and these drugs have long been a cornerstone in the secondary pharmacological treatment following ACS and implemented in clinical guidelines. 14,15 Further, any delay in secondary pharmacological treatment will increase risk of MACE, also in females who more often suffer from non-obstructive coronary disease. 16

Lower levels of income, and to some extent lower levels of education, have been argued to be risk factors for non-persistence with medication. 11 Thus, studies have tried to handle the effect of non-persistence with medication by including it as a confounder when exploring the socioeconomic gradient in clinical outcomes. 11,17-19 Yet, it is more likely that non-persistence is an intermediate variable that lies within the pathway from socioeconomic factors (SEFs) to MACE; however, it has not been investigated how much the effect of SEFs on MACE is brought about through non-persistence with medication and if this effect differs according to sex. We examined if patients' level of income and education was associated with risk of MACE and the potential mediating role of non-persistence with secondary preventive treatment. We further evaluated if this mediating role was moderated by sex.

# **Materials and Methods**

# Study Design and Setting

This nationwide prospective register-based cohort study with historical data was conducted in Denmark, whose population of 5.8 million inhabitants are all provided

with a Central Person Register (CPR) number that eases linkage between nationwide registers. The Danish healthcare system is tax-financed and provides access for all Danish inhabitants to hospital treatment without additional charge. Further, vast prescribed medication bought at pharmacies are reimbursed with modest co-payment by the patient. The percentage of reimbursement increases with expenditures for reimbursable medication within a period of one year, but co-payment is yearly capped at approximately 570 €.<sup>20</sup>

## Study Population

The National Patient Registry (NPR) was used to identify patients hospitalised with an incident primary or secondary diagnosis of ACS (ICD-10: I200, I21, I24) in the inclusion period from 1/1/2010 to 31/12/2017. 18 Eligible patients were ≥18 years of age and registered with a CPR number. Patients were excluded if, within the five preceding years before the inclusion period: (1) they were diagnosed with ischemic heart disease (ICD-10: DI20-25), (2) they had emigrated within five years prior to study inclusion, (3) they had not redeemed prescriptions of both antiplatelets and statins within 180 days following incident ACS hospital discharge, (4) they had a negative five-year mean family equalised income level, or (5) their date of death was equal to hospital discharge. Further, any missing exposure data would cause exclusion from the study as these would not fulfil the requirements of multiple imputation. Accordingly, two study populations were established to minimise loss of data and the selection of study participants is presented in Figure 1.

#### Socioeconomic Factors

Levels of income and education were used separately as exposure variables to reflect different aspects of socioeconomic position and were obtained from the Population Education Register and the Income Statistics Registry, respectively. 21,22 To account for yearly income variation, the level of income was assessed using the mean equalised family income within five years preceding diagnosis of ACS and categorised by tertiles into low (<22,064 €), medium (22,064–31,945 €), or high (>31,945 €). The level of education was categorised according to the International Standard Classification of Education into low (<10 years), middle (10-12 years), or high (>12 years).

1072

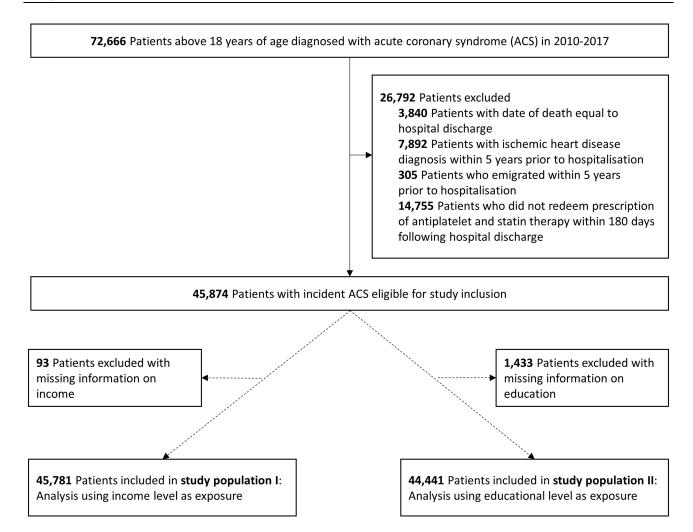


Figure I Selection of study population I and II. Abbreviations: ACS, acute coronary syndrome; IHD, ischemic heart disease.

#### Non-Persistence with Medication

Patients were categorised as non-persistent if they had a break in treatment lasting at least 365 days from expected completion of previous redemption until next redemption. After being identified as non-persistent, the assumed time of break was estimated with an induction period of 90 days following the latest registered redemption. This ensured the variable followed the ABC taxonomy and EMERGE medication adherence guidelines.<sup>23,24</sup> Moreover, the joint adherence measure definition was based on European guidelines, that recommend lifelong treatment of statin and aspirin in combination with a P2Y12-inhibitor in the initial 12 months following diagnosis of ACS. 14,15 The daily drug dose was assumed to be one tablet for each drug. Patients' use of antiplatelet and statin therapy was identified in the National Prescription Register and the ATC-codes are presented in Suppl. Table S1.<sup>25</sup>

#### Clinical Outcomes

The primary outcome was MACE, which was measured as a composite endpoint comprising all-cause death, cardiac death and hospital readmission due to cardiovascular causes. The secondary outcomes comprised non-persistence with medication and each individual component included in the MACE composite measure. The diagnostic codes of cardiac death and cardiac readmission comprised myocardial infarction, stroke, cardiac arrest, chronic heart failure, and ventricular tachycardia/fibrillation (ICD-10 codes are presented in Suppl. Table S1). All information on readmission was based on diagnoses from inpatient contacts and provided by the NPR.

# Potential Confounding Factors

All covariates were recognised a priori by literature search, depicted using directed acyclic graphs (Suppl. Figure S1)

Clinical Epidemiology 2021:13 https://doi.org/10.2147/CLEP.S335133 1073 and included age, sex, ethnicity, civil status, somatic and psychiatric comorbidities. Information on age (<65, 65–74, ≥75 years), sex (male, women), civil status (cohabiting/ married, single-living/widow) and ethnicity (Danish, immigrant/descendant) were obtained from the Central Person Register.<sup>26</sup> All comorbidity diagnoses were obtained from NPR, where somatic comorbidities were assessed by the Charlson Comorbidity Index (CCI) and divided into none (0 points), moderate (1-2 points), or high (≥3 points) and psychiatric comorbidities were defined by any hospital diagnosis or >1 redeemed prescription of antidepressant or anxiolytic medication within 10 years prior to hospital admission and categorised into current (<90 days), recent (90–364 days), past (1–10 years), or none. Information on redeemed prescriptions was provided by the National Prescription Register. Information about claimed prescriptions of antiplatelet or statin therapy within one year prior to hospitalisation along with percutaneous coronary intervention during hospitalisation or within 60 days following discharge was included for descriptive purposes. ATC and procedure codes are presented in Suppl. Table S1.

#### Statistical Methods

Baseline patient characteristics were obtained at time of hospital discharge and presented with absolute numbers, percentages and in means and standard deviations where appropriate. Patients were followed from time of hospital discharge until time of endpoint (event), a censoring event (emigration or end of follow-up (December 31, 2018), or competing event (death) where appropriate. Missing data of potential confounding variables were handled by multiple imputation under the assumption of being missing at random and imputed 10 times using all variables presented in Table 1 and relevant outcome variables.

Inverse probability of treatment weight was assigned for each patient to balance risk of confounding in both study populations and thereby obtain population average effects.<sup>27</sup>

The statistical analyses were performed using a threestep structure in both study populations (income level as exposure and educational level as exposure) and stratified according to sex.

In step one, the association between SEFs and subsequent non-persistence with medication was investigated. First, the Aalen Johansen estimator calculated the cumulative incidence along with number of events and event rates in unweighted and weighted analyses. Next, hazard

ratios (HR) were calculated from unadjusted and multiple adjusted discrete time survival analyses using cubic splines for every 90-day intervals tied with 4 knots to handle the time-varying variable (non-persistence with medication). Event rates, cumulative incidence and HR were presented with 95% confidence intervals (CI).

In step two, the association between SEFs and risk of adverse clinical outcomes was investigated with similar methods used in step one. The primary outcome was risk of MACE and secondary outcomes were risk of all-cause death, cardiac deaths or cardiac readmission, respectively.

In step three, the mediating role of non-persistence with medication on the association between SEFs and MACE was investigated. Before performing mediation analysis, the causal pathway was depicted using directed acyclic graph to assess if the mediator lied within the causal pathway between exposure and outcome (Figure 2).<sup>28</sup> The indirect effect estimated the combined effect of how SEFs influenced risk of non-persistence with medication and how this change in non-persistence subsequently influenced risk of MACE. The population average mediated proportion (indirect effect) was calculated as the relative difference between the total effect and the direct effect and was bootstrapped with 100 samples to provide 95% CI.<sup>28</sup>

Several sensitivity analyses were undertaken to evaluate the robustness of the results. First, different grace periods were tested to examine if the chosen time measure of 90 days introduced misclassification of non-persistence with medication (30 and 60 days, respectively). Further analyses evaluated the effect of different time limits for initiation of medication (30, 60, 90 and no time limit, respectively). Finally, it was tested if a different categorisation of income that followed the national definition of relative poverty would alter the results. All analyses were performed using STATA version 16 (StataCorp, College Station, Texas).

#### **Ethics**

The study was registered with a data processor agreement (RN j. nr. 2019–033827). Registry-based studies in Denmark are not required to gain further ethical approval; moreover, personal health and social information was gathered and analysed in an anonymised form.

#### Results

## **Baseline Characteristics**

The inclusion of study participants and their baseline characteristics ware presented in Figure 1 and Table 1. Study

1074

Clinical Epidemiology downloaded from https://www.dovepress.com/ by 87.53.131.89 on 04-Dec-2021 For personal use only.

Table I Baseline Characteristics of Entire Cohort and Study Population I (Income as Exposure) Stratified by Sex

	Entire Cohort		Men			Women	
Characteristics	(N = 45,874)	Low (n = 8829)	Middle (n = 10,450)	High (n = 11,720)	Low (n = 6432)	Middle (n = 4810)	High (n = 3540)
Days of follow-up, median (25th–75th percentile)	1237 (525– 2102)	1247 (475– 2162)	1256 (505–2155)	1201 (560–2008)	1272 (503– 2123)	1204 (525–2075)	1276 (613–2048)
Age (years), median + SD	65.5 (12.6)	67.4 (13.7)	63.6 (12.4)	61.5 (9.7)	73.3 (12.3)	67.1 (12.8)	62.6 (10.7)
Age group (years), n (%)	(0.17) 0.70 10	(2,70)	(7 07) 0101	(2,00) (37)	(601) 0761	(2.00)	3 - 2 2 2 2
<65 years 65-74 years	21,068 (45.9) 13,041 (28.4)	3,198 (36.2) 2493 (28.2)	5058 (48.4) 3281 (31.4)	/453 (63.6) 3178 (27.1)	1240 (19.3) 1754 (27.3)	1886 (39.2) 1435 (29.8)	2160 (61.0) 887 (25.1)
≥75 years	11,765 (25.6)	3138 (35.5)	2111 (20.2)	(6.9)	3.438 (53.5)	1489 (31.0)	493 (13.9)
Female, n (%)	14,803 (32.3)	ı	I	1	1	I	I
Ethnicity, n (%) Immigrants/Descendants	3540 (7.7)	1395 (15.8)	755 (7.2)	479 (4.1)	545 (8.5)	233 (4.8)	125 (3.5)
Income level, n (%)							
Low	15,261 (33.3)	ı	I	ı	1	ı	ı
Middle	15,260 (33.3)	ı	I	ı	ı	ı	ı
High	15,260 (33.3)	ı	I	ı	ı	ı	ı
Missing	93 (0.1)	1	-	_	_	1	1
Educational level, n (%)							
Low	17,129 (37.3)	4190 (47.5)	3684 (35.3)	2155 (18.4)	4163 (64.7)	2074 (43.1)	833 (23.5)
Middle	19,203 (41.9)	3539 (40.1)	5201 (49.8)	5551 (47.4)	1551 (24.1)	1874 (39.0)	1442 (40.7)
High	8109 (17.7)	660 (7.5)	1301 (12.4)	3844 (32.8)	318 (4.9)	746 (15.5)	1225 (34.6)
Missing	1433 (3.1)	440 (5.0)	264 (2.5)	170 (1.5)	400 (6.2)	116 (2.4)	40 (1.1)
Civil status, n (%)							
Single living	15,210 (33.2)	3764 (42,6)	2780 (26.6)	1619 (13.8)	4202 (65.3)	2076 (43.2)	736 (20.8)
Somatic comorbidity (CCI), n (%)							
None (0 points)	3200 (7.0)	454 (5.I)	676 (6.5)	930 (7.9)	368 (5.7)	394 (8.2)	370 (10.5)
Moderate (I–2 points)	34,899 (76.1)	6443 (73.0)	8112 (77.6)	9632 (82.2)	4425 (68.8)	3484 (72.4)	2721 (76.9)
High (>2 points)	7775 (16.9)	1932 (21.9)	1662 (15.9)	1158 (9.9)	1639 (25.5)	932 (19.4)	449 (12.7)
Psychiatric comorbidity, n (%)							
Current (<90 days)	6530 (14.2)	1226 (13.9)	1117 (10.7)	(6.9)	1724 (26.8)	1138 (23.7)	504 (14.2)
Recent (90–365 days)	2874 (6.2)	539 (6.1)	538 (5.1)	498 (4.2)	610 (9.5)	428 (8.9)	257 (7.3)

938 (54.7) 1215 (34.3) 013 (28.6) 1339 (37.8) 841 (23.8) High (n 3540) Women Middle (n = 1102 (22.9) 2142 (44.5) 638 (34.1) 934 (40.2) 1675 (34.8) 4810) (30.0)1531 (23.8) 2567 (39.9) 2889 (44.9) 2725 (42.4) Low (n 6432) (49.7)1810 (15.4) 8604 (73.4) 3635 (31.0) 2993 (25.5) High (n 11,720) Middle (n (17.9) 6927 (66.3) 3558 (34.0) 3079 (29.5) 4811 (46.0) 10,450) 1879 (21.3) (41.7) 3186 (36.1) 5185 (58.7) 3103 (35.1) Low (n 8829) 3685 **Entire Cohort** = 45,874(45.I) 27,421 (60.0) 16,441 (35.8) (4,572 (31.8) 9049 (19.7) 19,297 Percutaneous coronary intervention, n (%) Prior treatment, n (%) Past (>365 days) Characteristics Antiplatelet None Statin

population I (exposure: income level) and study population II (exposure: educational level) comprised 45,781 and 44,441 patients, respectively (Figure 1). Overall, the median length of follow-up was 1237 days (25th–75th percentile: 525–2102), the mean age was 65.5 years, about one-third of the patients had reimbursed an antiplatelet or statin within a year prior to study inclusion and almost the entire cohort had a minimum one somatic comorbidity diagnosis (Table 1). Baseline characteristics altered according to level of SEFs and sex (Table 1 and Suppl. Table S2).

#### SEFs and Risk of MACE

Number of events, event rates and HRs of MACE are presented in Figures 3 and 4. During follow-up, 16,365 patients experienced MACE, corresponding to about one-third of the entire study population. Irrespective of sex, higher levels of income and education, both had beneficial associations with risk of MACE, with significantly lower event rates and HRs in unadjusted and adjusted analyses.

In the regression analyses adjusted for age and ethnicity, male patients with middle and high levels of income had 22% (HR: 0.78, 95% CI: 0.75–0.81) and 33% (HR: 0.67, 95% CI: 0.64–0.70) relative lower risk of MACE, compared to low-income male patients (Figure 3). Additional adjustment for educational level, civil status and somatic as well as psychiatric comorbidities only weakened the association slightly. Similarly, male patients with middle and high levels of education had 9% (HR: 0.91, 95% CI: 0.87–0.94) and 21% (HR: 0.79, 95% CI: 0.75–0.83) relative lower risk of MACE compared to loweducated male patients.

Similar associations were observed among women (Figure 4).

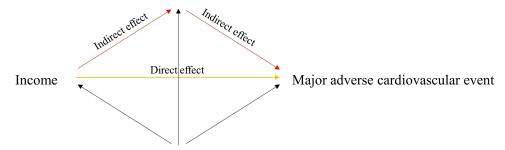
The weighted cumulative incidence of MACE started an almost immediate progressively deviation that favoured the patients with higher income and educational level (Figure 5). The largest deviation was observed when assessing level of income (Figure 5).

# SEFs and Risk of Non-Persistence with Medication, All-Cause Death, Cardiac Death and Cardiac Readmission

About one-third (37%) of the patients were non-persistent with the combined measure of drugs; however, when assessing the drugs individually, this proportion of non-persistence was altered to about 24% (Figure 6).

**Fable 1** (Continued)

#### Non-persistence to medication



Model 1: Adjusted for age-group, and ethnicity Model 2: Additionally adjusted for educational level, civil status, somatic and psychiatric comorbidities

Figure 2 Diagram presenting the hypothesis of the mediation analysis using income as exposure. The yellow line represents the direct effect and the red lines represent the indirect effect. The total effect is a combination of the yellow and red lines.

In the unweighted sex-stratified estimates, non-persistence with the joint measure of medication was found in 10,617 (34.2%) men (Figure 3) and 5748 (38.8%) women (Figure 4).

In both unadjusted and adjusted regression analyses, a higher level of income was statistically significantly associated with lower risk of non-persistence with medication among men (Figure 3), but not among women (Figure 4). Further, there was a divergent association between level of education and risk of non-persistence with medication in

both sexes; in fact, a higher level of education seemed to increase risk of non-persistence with medication.

Irrespective of sex, a higher level of income had a slightly stronger association with risk of secondary clinical outcomes compared with educational level (Suppl. Figures S2 and S3). The weighted cumulative incidence for all secondary clinical outcomes started to deviate during the initial years and continued to widen in the following years when comparing patients with low vs medium and high levels of SEFs (Suppl. Figures S4 and S5).

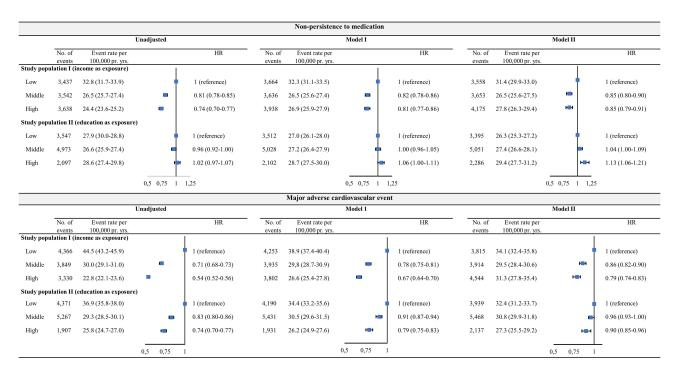


Figure 3 Number of events, event rates (95% confidence intervals), and hazard ratios (95% confidence intervals) on the association between SEFs and risk of non-persistence and MACE among men in study populations I and II.

Clinical Epidemiology 2021:13 https://doi.org/10.2147/CLEP.5335133 1077

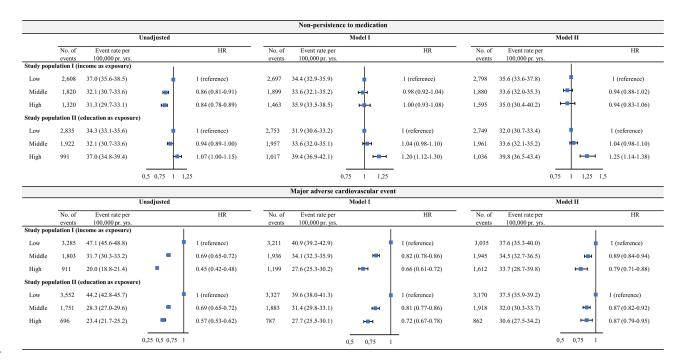
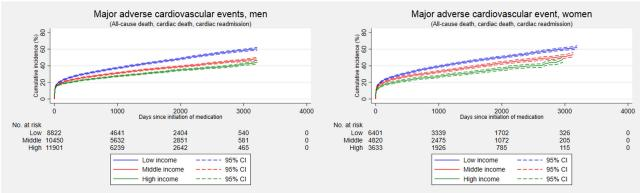


Figure 4 Number of events, event rates (95% confidence intervals), and hazard ratios (95% confidence intervals) on the association between SEFs and risk of nonpersistence and MACE among women in study populations I and II.

#### Study population I (income as exposure)



#### Study population II (education as exposure)

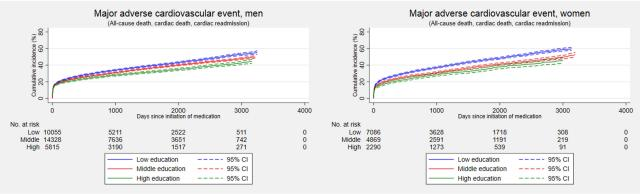


Figure 5 Cumulative incidence of primary clinical outcome in weighted study populations I and II according to sex. Abbreviations: MACE, major adverse cardiovascular event; Cl, confidence interval.

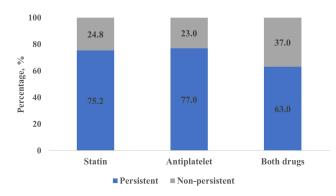


Figure 6 Proportion of non-persistence with medication.

## Mediating Effect of Non-Persistence with Medication on MACE

Socioeconomic difference in risk of non-persistence was observed in men, but not women, and only in relation to income. Thus, the mediation analysis was restricted to investigating how the income-related gradient in risk of MACE was meditated by non-persistence with medication

Changing a low to a high level of income among men lowered risk of MACE by a factor of 0.67 after adjustment for age and ethnicity. This total effect arose from a direct effect with an HR of 0.71 (95% CI: 0.68-0.74) and an indirect effect with an HR of 0.95 (95% CI: 0.95-0.95) through non-persistence with medication (Table 2). The mediated proportion was 12.6% (95% CI: 11.1-14.1%) among high-income men.

Accordingly, the lower risk of non-persistence observed among high-income men mediated the lower risk of MACE, compared with low-income men. This implied that non-persistence with medication contributed to the income-related inequality in risk of MACE, but only in men.

# Supplementary Analyses

To evaluate the robustness of the mediating variable "nonpersistence with medication", different grace periods (data not shown) were analysed along with different times of initiation (Suppl. Table S3 and S4). Further, a different categorisation of income using the national definition of relative poverty was tested (data not shown). Finally, analyses evaluated if non-persistence with statin and antiplatelet therapy, measured as disjointed variables, differed compared to the main results. The mediating proportions ranged from 16-18% for non-adherence to statin therapy and from 6-12% for non-persistence with antiplatelet therapy in men (Suppl. Figures S6 and S7). Overall, these analyses did not cause major attenuations on the associations observed in the main analyses, apart from the mediating proportions regarding non-persistence with statin and antiplatelet therapy.

#### Discussion

In the present study, higher levels of income and education were associated with lower risk of MACE, irrespective of sex among patients with incident ACS. Further, non-persistence with medication mediated the income-related gradient in risk of MACE, but only in men.

Non-persistence with medication was evaluated as a joint measure of both antiplatelets and statins and this rather conservative and demanding approach was preferred as clinical guidelines call for lifelong antiplatelet and statin therapy following ACS diagnosis. 14,15

Corresponding to our results, studies from the Netherlands, 4 Denmark 29 and Sweden 17 all reported income-related inequality in risk of death after incident AMI hospitalisation. Regarding non-persistence with medication, lower levels of income, but not education, have also been associated with lower adherence to medication but more inconclusive findings have been reported when using area-based aggregated data to measure socioeconomic status. 30-32 Such inconsistent results may be caused by differences in socioeconomic markers, which can reflect the individual's resources or the society structure.<sup>33</sup>

In the present study, approximately 35% of the patients were categorised as non-persistent with the joint therapy measure, which illustrates an overall acceptable level of

Table 2 The Mediating Effect of Non-Persistence to Medication on the Association Between Income and Risk of MACE Among Men, Adjusted for Age and Ethnicity

	Total Effect (HR, 95% CI)	Direct Effect (HR, 95% CI)	Indirect Effect (HR, 95% CI)	Mediated Proportion (%)
Low	I (reference)	l (reference)	I (reference)	l (reference)
Middle	0.78 (0.75–0.81)	0.82 (0.79–0.85)	0.96 (0.96–0.96)	17.5 (15.0–20.1)
High	0.67 (0.64–0.70)	0.71 (0.68–0.74)	0.95 (0.95–0.95)	12.6 (11.1–14.1)

Abbreviations: HR, hazard ratios: Cl, confidence interval

persistence despite the rather strict requirements. Moreover, about 24% of the patients were non-persistent with either statin or antiplatelet therapy, which resembles findings in studies from Denmark, 34 Sweden 17 and Canada.<sup>35</sup> However, studies comprising more diverse study populations from different healthcare settings have reported overall non-persistence with statins and antiplatelets to be about 40% and this level increased according to the lowering of a country's economic position. 36,37

The event rate of non-persistence to medication was higher in women compared to men in our study, which corresponds to earlier studies reporting female sex to be a determinant of non-adherence to medication. 38,39 This level of non-persistence is problematic as pharmacological treatment reduces risk of MACE, also in females who more often suffer from a non-obstructive coronary artery disease that causes a different ischemic endothelial damage profile compared to men. 16

Interestingly, there was no social gradient in women regarding risk of non-persistence with medication and this implied that women's non-persistence instead was determined by other factors than level of education and income.

In the present study, non-persistence with medication had a mediating role on the income-related inequality in risk of MACE among men. This was largely caused by the mediating role of non-persistence with statin therapy; nevertheless, optimal treatment with both drugs is advocated. A similar mediating role of optimal pharmacological treatment was recently reported in heart failure patients. 40 The requirements for mediation analysis was not fulfilled among women in our study; however, we observed a social gradient in risk of MACE irrespective of sex, and future studies should explore possible mediating causes for such a tendency.

We consider it less likely that the higher risk of nonpersistence with medication among men with low income is caused by cost-related issues as the prices of antiplatelet and statin therapy are low in Denmark combined with Danish rules of general reimbursement. Instead, we assume that income serves as a proxy measure of wealth and life-resources in this setting and that inequality in adverse clinical outcomes most likely is a result of cumulated poor health.

In summary, findings from present study imply that promotion of good persistence with medication may be a way to lower income-related inequality in risk of MACE, especially among men. Further, women have an overall

higher level of non-persistence with medication, but this is not associated with socioeconomic differences.

It could be assumed that the mediating effect of nonpersistence with medication may be more prominent if the same study design is implemented in a study population with a higher level of non-persistence with medication.

## Strengths and Limitations

Major strengths of the present cohort study include the use of register-based exposure, covariates and outcome measures as well as the large sample size due to linkage to nationwide registers, which also limited the risk of loss to follow-up and selection bias. The evaluation of social inequality using both level of income and education increased the understanding of latent socioeconomic association. All confounding variables were further selected a priori by literature search and depictured by directed acvclic graphs, which limited risk of over- and under-adjustment. The thorough statistical approach using mediation analysis robustly displayed the impact of non-persistence with medication and the abundant numbers of supplementary analyses all confirmed the findings of the main results. The findings are assumed to have high external validity as they most likely are more pronounced in other countries with different settings of healthcare structures and higher proportions of patients being non-persistent with medication.

Nonetheless, some limitations must be considered when interpreting the findings of the present study. First, restricting the study population to patients initiating both antiplatelet and statin therapy could introduce selection bias due to opening an otherwise blocked path in the relation between exposure and outcome (please see directed acyclic graph in Suppl. Figure S1). However, results from sensitivity analyses using different time limits for initiation of pharmacological treatment other than the original 180 days all supported the main findings.

Second, estimation of socioeconomic status is a challenge and each socioeconomic variable is an indicator of different social stratification; however, these are only pseudo-markers of a greater picture. 41 It should be considered that salary for the same job role is often unequal between sexes, which may bias the role of income. Moreover, there is a risk of introducing gender bias as the social role within a family often differs among males and females. Consequently, research finds females to be less prone to follow the advised lifestyle, eg due to their income level and social role. 42 In the present study, this

https://doi.org/10.2147/CLEP.S335133 1080

gender bias, along with the pathophysiological sex-difference in coronary artery disease that could act as a background bias, was handled by stratification but the biases should be considered when interpreting the importance of socioeconomic disparity in clinical outcomes.

Third, the most approachable way to measure persistence with medication in large-scale cohort studies is by using register-based prescription data. It was estimated that, due to the medium to long follow-up time, nonpersistence would be best addressed using risk of discontinuation in the present study.

Fourth, there may always be a risk of residual or unmeasured confounding despite gathering of covariate information through linkage to national registers. 43 Further, the definition of non-persistence with medication in register-based cohort studies relies on assumptions and it may therefore be reasonable to assume that the mediating variable used involved some form of residual confounding caused by misclassification. Consequently, the potential role of non-persistence with medication may be even larger than observed in the present study as any presence of random misclassification in covariates leads the adjusted results towards results obtained in unadjusted analyses.

Therefore, understanding reasons for barriers that facilitate social inequality in risk of MACE ought to be a priority in secondary cardiovascular prevention. Findings from the present study call for further research that investigates the potential mediating mechanisms that influence the socioeconomic gradient in clinical outcomes. These may comprise risk factors including smoking, hypertension, BMI and physical inactivity, which all have been argued as mediators of the association between educational level and risk of primary coronary event. 44,45

#### Conclusion

In this nationwide large-scale cohort study, patients' level of income and education were significantly associated with risk of MACE during follow-up. We found evidence that non-persistence with medication contributed to the income-related gradient in MACE, but only in men. Further research that investigates the mediating role of non-persistence with medication in different study populations, including those with higher levels of non-persistence, is warranted to understand its potential to reduce the socioeconomic gradient in clinical outcomes.

## Data Sharing Statement

Data underlining this article cannot be shared publicly due to Danish law on data protection.

#### **Author Contributions**

All authors made a significant contribution to the work reported, whether that is in the conception, study design, execution, acquisition of data, analysis and interpretation, or in all these areas; took part in drafting, revising or critically reviewing the article; gave final approval of the version to be published; have agreed on the journal to which the article has been submitted; and agree to be accountable for all aspects of the work.

## **Funding**

This study was supported by the Danish Heart Foundation (grant number: 18-R123-A8283-22081).

#### Disclosure

SPJ has provided consultancy work for Bayer, Bristol Myers Squibb, Pfizer and Sanofi and has participated in advisory board meetings for Bayer, Bristol Myers Squibb and Pfizer. The authors report no other conflicts of interest in this work.

#### References

- 1. Mensah GA, Wei GS, Sorlie PD, et al. Decline in cardiovascular mortality: possible causes and implications. Circ Res. 2017;120 (2):366-380. doi:10.1161/CIRCRESAHA.116.309115
- 2. Ford ES, Ajani UA, Croft JB, et al. Explaining the decrease in U.S. deaths from coronary disease, 1980-2000. N Engl J Med. 2007;356 (23):2388-2398. doi:10.1056/NEJMsa053935
- 3. Joensen AM, Joergensen T, Lundbye-Christensen S, et al. Explaining Trends in Coronary Heart Disease Mortality in Different Socioeconomic Groups in Denmark 1991-2007 Using the IMPACT SEC Model. PLoS One.2018;13(4):e0194793.
- 4. Stirbu I, Looman C, Nijhof GJ, et al. Income inequalities in case death of ischaemic heart disease in the Netherlands: a national record-linked study. J Epidemiol Community Health. 2012;66(12):1159-1166. doi:10.1136/jech-2011-200924
- 5. Schultz WM, Kelli HM, Lisko JC, et al. Socioeconomic status and cardiovascular outcomes. Circulation. 2018;137(20):2166-2178. doi:10.1161/CIRCULATIONAHA.117.029652
- 6. Alter DA, Franklin B, Ko DT, et al. Socioeconomic status, functional recovery, and long-term mortality among patients surviving acute myocardial infarction. PLoS One. 2013;8(6):e65130. doi:10.1371/journal.pone.0065130
- 7. Rasmussen JN, Gislason GH, Rasmussen S, et al. Use of statins and beta-blockers after acute myocardial infarction according to income and education. J Epidemiol Community Health. 2007;61(12):1091-1097. doi:10.1136/jech.2006.055525
- 8. Pedersen M, Egerod I, Overgaard D, et al. Social inequality in Phase II cardiac rehabilitation attendance: the impact of potential mediators. Eur J Cardiovasc Nurs. 2018;17(4):345-355. doi:10.1177/ 1474515117746011

https://doi.org/10.2147/CLEP.S335133 Clinical Epidemiology 2021:13 1081

- Jakobsen L, Niemann T, Thorsgaard N, et al. Dimensions of socioeconomic status and clinical outcome after primary percutaneous coronary intervention. *Circ Cardiovasc Interv.* 2012;5(5):641–648. doi:10.1161/CIRCINTERVENTIONS.112.968271
- Dalen M, Ivert T, Holzmann MJ, et al. Household disposable income and long-term survival after cardiac surgery. *J Am Coll Cardiol*. 2015;66(17):1888–1897. doi:10.1016/j.jacc.2015.08.036
- 11. Nielsen S, Karlsson M, Björklund E, et al. Socioeconomic factors, secondary preventive medication, and long-term Survival after coronary artery bypass grafting: a population-based cohort study from the SWEDEHEART registry. *J Am Heart Assoc.* 2020;9(5):e015491. doi:10.1161/JAHA.119.015491
- Hagen TP, Häkkinen U, Iversen T, et al. Socio-economic inequality in the use of procedures and mortality among AMI patients: quantifying the effects along different paths. *Health Econ.* 2015;24:102–115. doi:10.1002/hec.3269
- Mårtensson S, Gyrd-Hansen D, Prescott E, et al. Socio-economic position and time trends in invasive management and case fatality after acute myocardial infarction in Denmark. *Eur J Public Health*. 2016;26(1):146–152. doi:10.1093/eurpub/ckv156
- Collet J, Thiele H, Germany C, et al. 2020 ESC Guidelines for the management of acute coronary syndromes in patients presenting without persistent ST-segment elevation. Eur Heart J. 2020;5:1–79.
- Ibanez B, James S, Agewall S, et al. 2017 ESC Guidelines for the management of acute myocardial infarction in patients presenting with ST-segment elevation. Eur Heart J. 2018;39:119–177.
- Khandelwal A, Bakir M, Bezaire M, et al. Managing Ischemic heart disease in women: role of a women's heart center. *Curr Atheroscler Rep.* 2021;23(10). doi:10.1007/s11883-021-00956-x
- Ohm J, Skoglund PH, Discacciati A, et al. Socioeconomic status predicts second cardiovascular event in 29,226 survivors of a first myocardial infarction. Eur J Prev Cardiol. 2018;25(9):985–993. doi:10.1177/2047487318766646
- Bernheim SM, Spertus JA, Reid KJ, et al. Socioeconomic disparities in outcomes after acute myocardial infarction. Am Heart J. 2007;153:313–319
- Kelli HM, Mehta A, Tahhan AS, et al. Low educational attainment is a predictor of adverse outcomes in patients with coronary artery disease. *J Am Heart Assoc*. 2019;8(17):e013165. doi:10.1161/ JAHA.119.013165
- Danish Medicines Agency. Reimbursement thresholds. https://laege middelstyrelsen.dk/en/reimbursement/calculate-reimbursement/reim bursement-thresholds/
- Jensen VM, Rasmussena AW. Danish education registers. Scand J Public Health. 2011;39(7\_suppl):91–94. doi:10.1177/ 1403494810394715
- Baadsgaard M, Quitzau J. Danish registers on personal income and transfer payments. Scand J Public Health. 2011;39(7\_suppl):103– 105. doi:10.1177/1403494811405098
- Vrijens B, De Geest S, Hughes DA, et al. A new taxonomy for describing and defining adherence to medications. Br J Clin Pharmacol. 2012;73(5):691–705. doi:10.1111/j.1365-2125.2012.04167.x
- 24. De GS, Zullig LL, Dunbar-Jacob J, et al. ESPACOMP Medication Adherence Reporting Guideline (EMERGE). Ann Intern Med. 2018;169(1):30–35. doi:10.7326/M18-0543
- Kildemoes HW, Sørensen HT, Hallas J. The Danish National Prescription Registry. Scand J Public Health. 2011;39(7\_suppl):38– 41. doi:10.1177/1403494810394717
- Schmidt M, Pedersen L, Sørensen HT. The Danish civil registration system as a tool in epidemiology. Eur J Epidemiol. 2014;29(8):541– 549. doi:10.1007/s10654-014-9930-3
- Fewell Z, Hernan MA, Wolfe F, et al. Controlling for time-dependent confounding using marginal structural models. *Stata J.* 2004;4 (4):402–420. doi:10.1177/1536867X0400400403

- Lange T, Hansen KW, Sørensen R, et al. Applied mediation analyses: a review and tutorial. *Epidemiol Health*. 2017;39:e2017035. doi:10.4178/epih.e2017035
- Rasmussen JN, Rasmussen S, Gislason GH, et al. Mortality after acute myocardial infarction according to income and education. J Epidemiol Community Health. 2006;60(4):351–356. doi:10.1136/ jech.200X.040972
- 30. Shimony A, Zahger D, Ilia R, et al. Impact of the community 's socioeconomic status on characteristics and outcomes of patients undergoing percutaneous coronary intervention. *Int J Cardiol*. 2010;144(3):379–382. doi:10.1016/j.ijcard.2009.04.033
- Biswas S, Andrianopoulos N, Duffy SJ, et al. Impact of socioeconomic status on clinical outcomes in patients with ST-segment-elevation myocardial infarction. *Circ Cardiovasc Qual Outcomes*. 2019;12 (1):e004979. doi:10.1161/CIRCOUTCOMES.118.004979
- 32. King W, Lacey A, White J, et al. Socioeconomic inequality in medication persistence in primary and secondary prevention of coronary heart disease – a population-wide electronic cohort study. *PLoS One*. 2018;13(3):1–12. doi:10.1371/journal.pone.0194081
- Avlund K, Holstein BE, Osler M, et al. Social position and health in old age: the relevance of different indicators of social position. *Scand J Public Health*. 2003;31(2):126–136. doi:10.1080/14034940210134130
- Gislason GH, Rasmussen JN, Abildstrøm SZ, et al. Long-term compliance with beta-blockers, angiotensin-converting enzyme inhibitors, and statins after acute myocardial infarction. Eur Heart J. 2006;27 (10):1153–1158. doi:10.1093/eurheartj/ehi705
- Rasmussen JN, Chong A, Alter DA. Relationship between adherence to evidence-based pharmacotherapy and long-term mortality after acute myocardial infarction. J Am Med Assoc. 2007;297(2):177– 186. doi:10.1001/jama.297.2.177
- Chowdhury R, Khan H, Heydon E, et al. Adherence to cardiovascular therapy: a meta-analysis of prevalence and clinical consequences. *Eur Heart J.* 2013;34(38):2940–2948. doi:10.1093/eurheartj/eht295
- 37. Yusuf S, Islam S, Chow CK, et al. Use of secondary prevention drugs for cardiovascular disease in the community in high-income, middleincome, and low-income countries (the PURE Study): a prospective epidemiological survey. *Lancet*. 2011;378:1231–1243.
- Mann DM, Woodward M, Muntner P, et al. Predictors of nonadherence to statins: a systematic review and meta-analysis. *Ann Pharmacother*. 2010;44(9):1410–1421. doi:10.1345/aph.1P150
- Barrett E, Paige E, Welsh J, et al. Differences between men and women in the use of preventive medications following a major cardiovascular event: Australian prospective cohort study. *Prev Med Reports*. 2021;22:101342. doi:10.1016/j.pmedr.2021.101342
- 40. Andersen J, Gerds TA, Hlatky MA, et al. The mediating role of effective treatments in the relationship between income level and survival in patients with heart failure: a sex- and cohabitation-stratified study. *Eur J Prev Cardiol*. 2021;28:78–86.
- Galobardes B, Shaw M, Lawlor DA, et al. Indicators of socioeconomic position (part 1). *J Epidemiol Community Health*. 2006;60 (1):7–12. doi:10.1136/jech.2004.023531
- Sciomer S, Moscucci F, Maffei S, et al. Prevention of cardiovascular risk factors in women: the lifestyle paradox and stereotypes we need to defeat. Eur J Prev Cardiol. 2019;26(6):609–610. doi:10.1177/ 2047487318810560
- Schmidt M, Schmidt SAJ, Sandegaard JL, et al. The Danish National patient registry: a review of content, data quality, and research potential. *Clin Epidemiol*. 2015;7:449–490. doi:10.2147/CLEP.S91125
- Carter AR, Gill D, Davies NM, et al. Understanding the consequences of education inequality on cardiovascular disease: Mendelian randomisation study. BMJ. 2019;365:1–12.
- 45. Nordahl H, Rod NH, Frederiksen BL, et al. Education and risk of coronary heart disease: assessment of mediation by behavioral risk factors using the additive hazards model. *Eur J Epidemiol*. 2013;28 (2):149–157. doi:10.1007/s10654-012-9745-z

1082 https://doi.org/10.2147/CLEP.S335133

#### Clinical Epidemiology

### Publish your work in this journal

Clinical Epidemiology is an international, peer-reviewed, open access, online journal focusing on disease and drug epidemiology, identification of risk factors and screening procedures to develop optimal preventative initiatives and programs. Specific topics include: diagnosis, prognosis, treatment, screening, prevention, risk factor modification,

 $\textbf{Submit your manuscript here:} \ \texttt{https://www.dovepress.com/clinical-epidemiology-journal}$ 

**Dove**press

systematic reviews, risk & safety of medical interventions, epidemiology & biostatistical methods, and evaluation of guidelines, translational medicine, health policies & economic evaluations. The manuscript management system is completely online and includes a very quick and fair peer-review system, which is all easy to use.







